Effects of Directivity of Microphones and Loudspeakers on Accuracy of Synthesized Wave Fronts in Sound Field Reproduction Based on Wave Field Synthesis


Toshiyuki KIMURA (NICT), Kazuhiko KAKEHI (Chukyo Univ.)

1. INTRODUCTION

Sound field reproduction

- More realistic than ordinary systems
 - Ordinary system...TV-phone, 5.1ch audio
- Tele-conference
 - Meeting in the same room
 - There are others in front of the person
- Tele-ensemble
 - Ensemble in the same place
 - There are others in front of the person

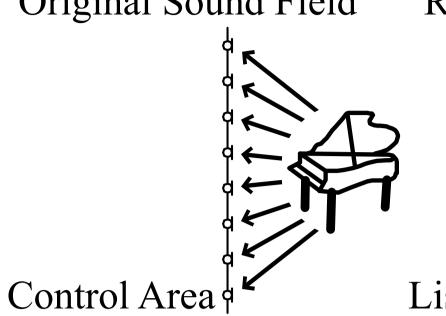
Tele-conference

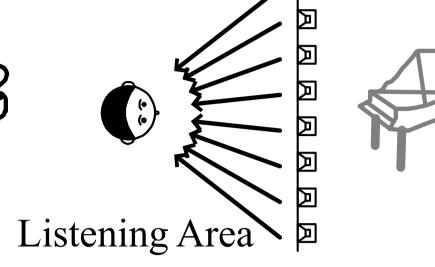


Wave field synthesis

- Ordinary studies
 - Arrays are placed in a line
 - Piano sound of a listening area only comes from the frontal direction

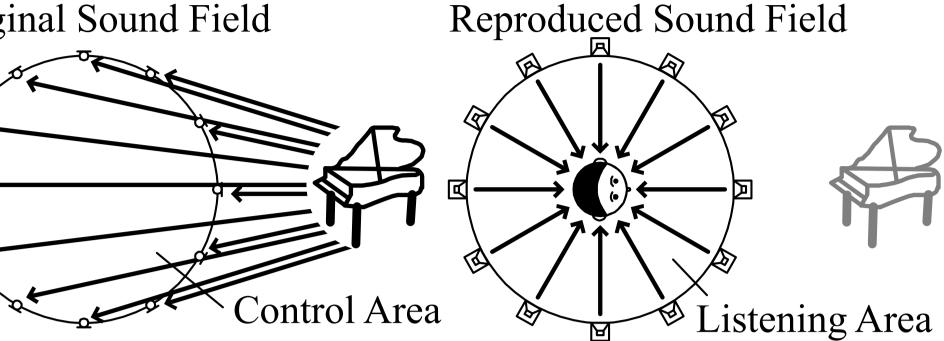
Original Sound Field Reproduced Sound Field

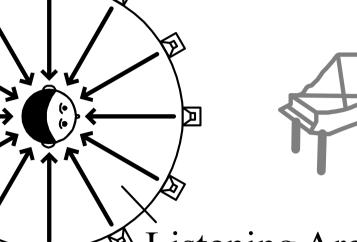




- Surround system
 - Arrays are placed around areas
 - Sound of a listening area comes from all directions
 - The directivity of microphones and loudspeakers can solve this problem

Original Sound Field





Aim of study

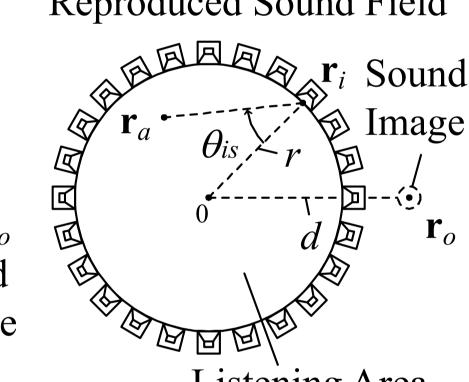
- The effect of the directivity of microphones and loudspeakers on the accuracy of synthesized wave fronts are evaluated by computer simulation
 - Shape of arrays...circle and square

2. COMPUTER SIMULATION - CIRCULAR AREA -

Environmental condition

- Original sound field
 - Free field
- Directivity of microphones
 - Toward the outside of control area
- Directivity of loudspeakers
 - Toward the inside of listening area

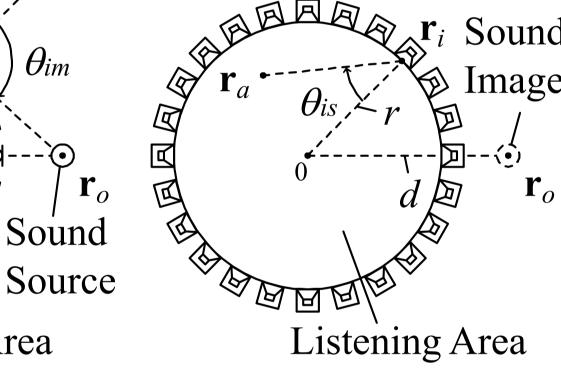
Original Sound Field



Reproduced Sound Field

Control Area **Simulation Results**

- Omnidirectional microphone
 - Wave fronts aren't reproduced well
- Unidirectional and shotgun microphone
 - Wave fronts are reproduced well



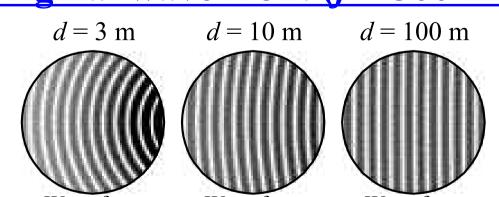


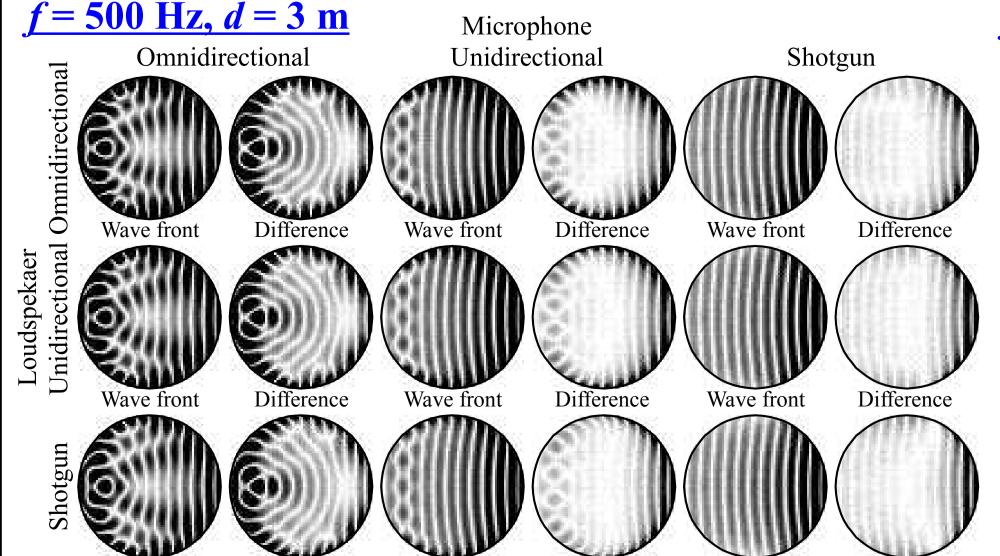
- Loudspeaker
 - Wave fronts are always reproduced well in the all directivity conditions



The directivity of microphones contributes to the accuracy of synthesized wave fronts

Original wave front (f = 500 Hz)





Difference

Wave front

- Source signal $s(t) = \sin 2\pi ft$
- Sound pressure in original sound field

$$p_o(\mathbf{r}_a, f, t) = \frac{1}{|\mathbf{r}_a - \mathbf{r}_o|} \sin \left\{ 2\pi f \left(t - \frac{|\mathbf{r}_a - \mathbf{r}_o|}{c} \right) \right\}$$

Channel signal of *i*th microphone

$$x_{i}(t) = \frac{D_{im}}{|\mathbf{r}_{i} - \mathbf{r}_{o}|} \sin \left\{ 2\pi f \left(t - \frac{|\mathbf{r}_{i} - \mathbf{r}_{o}|}{c} \right) \right\}$$

Sound pressure in reproduced sound field

Reproduced Sound Field

$$\mathbf{r}_{i} \text{ Sound} \quad p(\mathbf{r}_{a}, f, t) = \sum_{i=1}^{M} \frac{D_{is}}{|\mathbf{r}_{a} - \mathbf{r}_{i}|} x_{i} \left(t - \frac{|\mathbf{r}_{a} - \mathbf{r}_{i}|}{c}\right)$$

$$= \sum_{i=1}^{M} \frac{D_{is}D_{im}}{|\mathbf{r}_{a} - \mathbf{r}_{i}|} \sin \left\{2\pi f \left(t - \frac{|\mathbf{r}_{a} - \mathbf{r}_{i}| + |\mathbf{r}_{i} - \mathbf{r}_{o}|}{c}\right)\right\}$$

$$= \sum_{i=1}^{M} \frac{D_{is}D_{im}}{|\mathbf{r}_{a} - \mathbf{r}_{i}|} \sin \left\{2\pi f \left(t - \frac{|\mathbf{r}_{a} - \mathbf{r}_{i}| + |\mathbf{r}_{i} - \mathbf{r}_{o}|}{c}\right)\right\}$$

$$\mathbf{r} : \text{Position vector of sound source}$$

- **r**_o: Position vector of sound source
- **r**_i: Position vector of microphones
- \mathbf{r}_a : Position vector of both areas

 D_{im} , D_{is} : Directivity of microphones and loudspeakers

(Omnidirectional)

(Omnidirectional)

 $D_{im} = 1$

 $D_{is} = 1$

(Unidirectional)

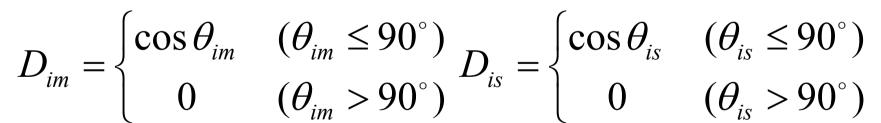
(Unidirectional)


 $D_{im} = \frac{1 + \cos \theta_{im}}{2}$

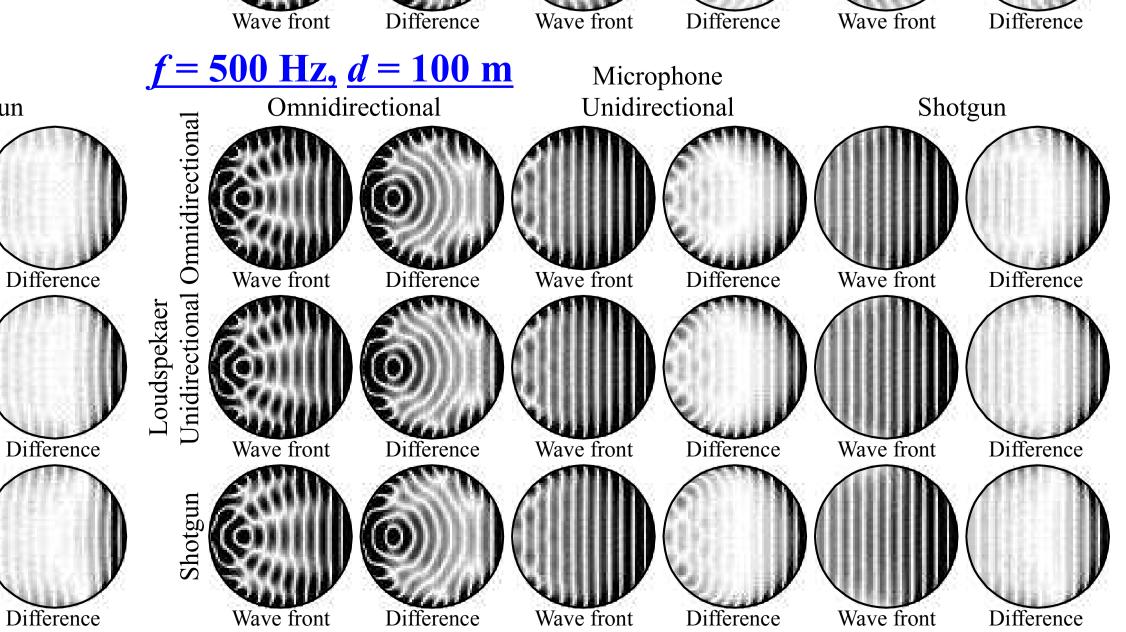
 $D_{is} = \frac{1 + \cos \theta_{is}}{2}$

(Shotgun)

(Shotgun)







Parametric condition

Total numbers (M)	630
Source frequency (f)	125, 177, 250, 354, 500,
	707, 1000, 1414, 2000,
	2828, 4000, 5657, 8000 Hz
Source distance (d)	3, 10, 100 m
Radius of areas (r)	2 m
Sound velocity (c)	340 m/s
Directivity (D_{im}, D_{is})	Omnidirectional,
	Unidirectional, Shotgun

$$\mathbf{r}_{0} = \begin{pmatrix} d \\ 0 \end{pmatrix}, \mathbf{r}_{a} = \begin{pmatrix} r_{x} \\ r_{y} \end{pmatrix} (r_{x}^{2} + r_{y}^{2} < r^{2}), \mathbf{r}_{i} = \begin{pmatrix} r \cos \frac{2\pi i}{M} \\ r \sin \frac{2\pi i}{M} \end{pmatrix}$$

Microphone

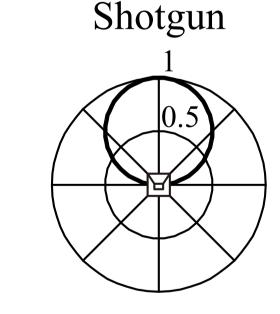
Omnidirectional

Unidirectional

Loudspeaker Omnidirectional

Unidirectional

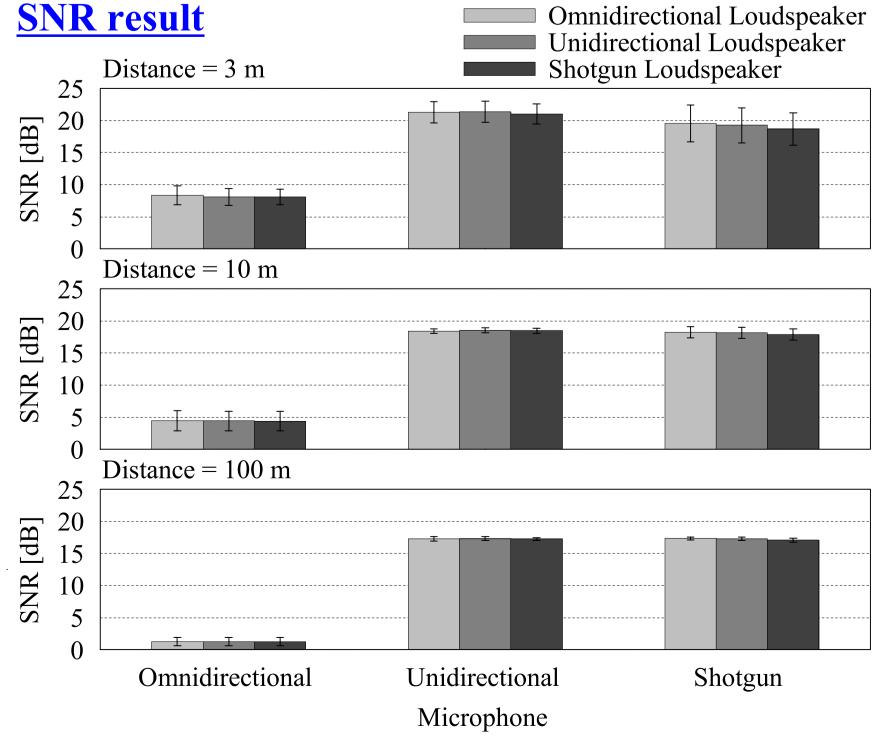
Shotgun



Evaluation by SNR

- SNR(Signal-to-Noise Ratio)
 - Range of \mathbf{r}_a : $r_x^2 + r_v^2 < 1^2$
 - F(=13): Number of frequencies

SNR[dB] = $\frac{1}{F} \sum_{f} \left| 10 \log_{10} \frac{\sum_{\mathbf{r}_{a}} \{p_{o}(\mathbf{r}_{a}, f, 0)\}^{2}}{\sum_{\mathbf{r}_{a}} \{p(\mathbf{r}_{a}, f, 0) - p_{o}(\mathbf{r}_{a}, f, 0)\}^{2}} \right|$



3. COMPUTER SIMULATION - SQUARE AREA -

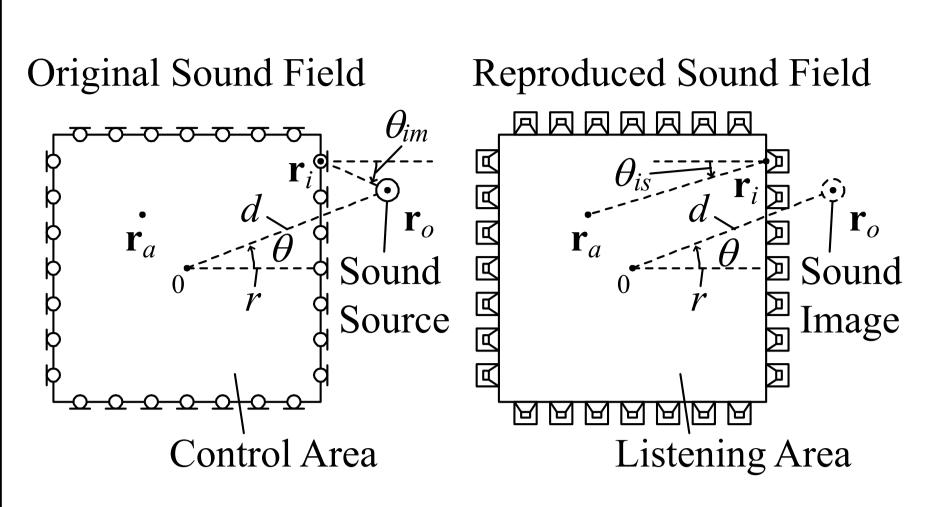
Environmental condition

Original sound field

d = 3 m

 $f = 500 \text{ Hz}, d = 3 \text{ m}, \theta = 0^{\circ}$

- Free field
- Directivity of microphones
 - Toward the outside of control area
- Directivity of loudspeakers
 - Toward the inside of listening area



Original wave front (f = 500 Hz)

d = 10 m

Wave front

Wave front

d = 100 m

Wave front

Parametric condition

Total numbers (M)	800
Source frequency (f)	125, 177, 250, 354, 500, 707, 1000, 1414, 2000, 2828, 4000, 5657, 8000 Hz
Source distance (d)	3, 10, 100 m
Source Azimuth (θ)	0, 45
Side of square (2r)	4 m
Sound velocity (c)	340 m/s
Directivity (D_{im}, D_{is})	Omnidirectional, Unidirectional, Shotgun

$$\mathbf{r}_{0} = \begin{pmatrix} d\cos\theta\\ d\sin\theta \end{pmatrix}, \mathbf{r}_{a} = \begin{pmatrix} r_{x}\\ r_{y} \end{pmatrix} (|r_{x}|, |r_{y}| < r),$$

$$\begin{cases} \left(-r + \frac{r}{100}i - r\right)^{T} & (i = 1-200)\\ \left(r - r + \frac{r}{100}(i - 200)\right)^{T} & (i = 201-400)\\ \left(r - \frac{r}{100}(i - 400) - r\right)^{T} & (i = 401-600)\\ \left(-r - r - \frac{r}{100}(i - 600)\right)^{T} & (i = 601-800) \end{cases}$$

Simulation Results

- Omnidirectional microphone
 - Wave fronts aren't reproduced well
- Unidirectional and shotgun microphone
 - Wave fronts are reproduced well

 $f = 500 \text{ Hz}, d = 3 \text{ m}, \theta = 45^{\circ}$



Wave fronts can be accurately reproduced if the unidirectional and shotgun microphone are applied

- Loudspeaker
 - Wave fronts are always reproduced well in the all directivity conditions




The directivity of microphones contributes to the accuracy of synthesized wave fronts

Evaluation by SNR

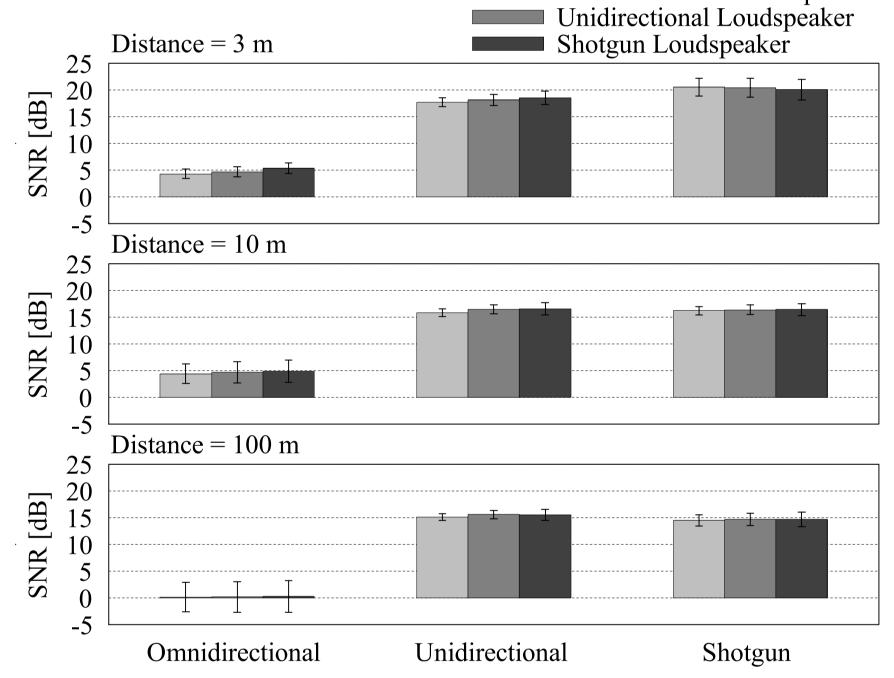
- SNR(Signal-to-Noise Ratio)
 - Range of \mathbf{r}_a : $|r_x|, |r_y| < 1$
 - F(=13): Number of frequencies

SNR[dB] =
$$\frac{1}{F} \sum_{f} \left[10 \log_{10} \frac{\sum_{\mathbf{r}_{a}} \{p_{o}(\mathbf{r}_{a}, f, 0)\}^{2}}{\sum_{\mathbf{r}_{a}} \{p(\mathbf{r}_{a}, f, 0) - p_{o}(\mathbf{r}_{a}, f, 0)\}^{2}} \right]$$

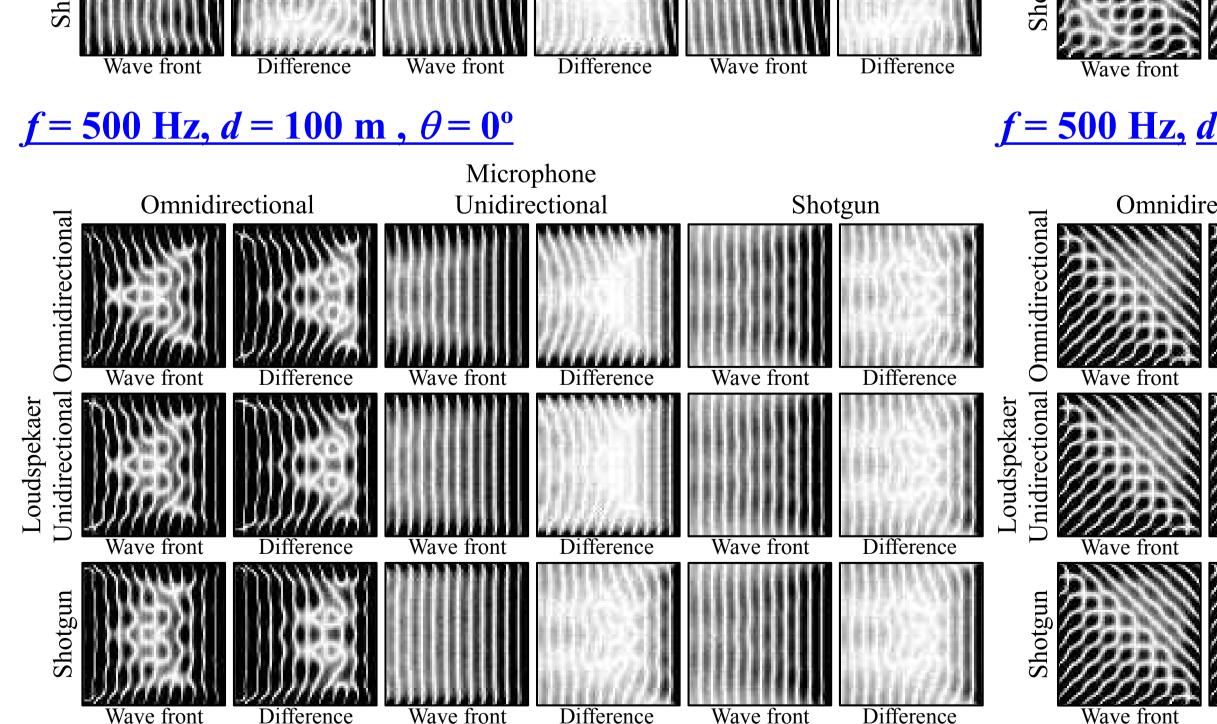
Omnidirectional Loudspeaker

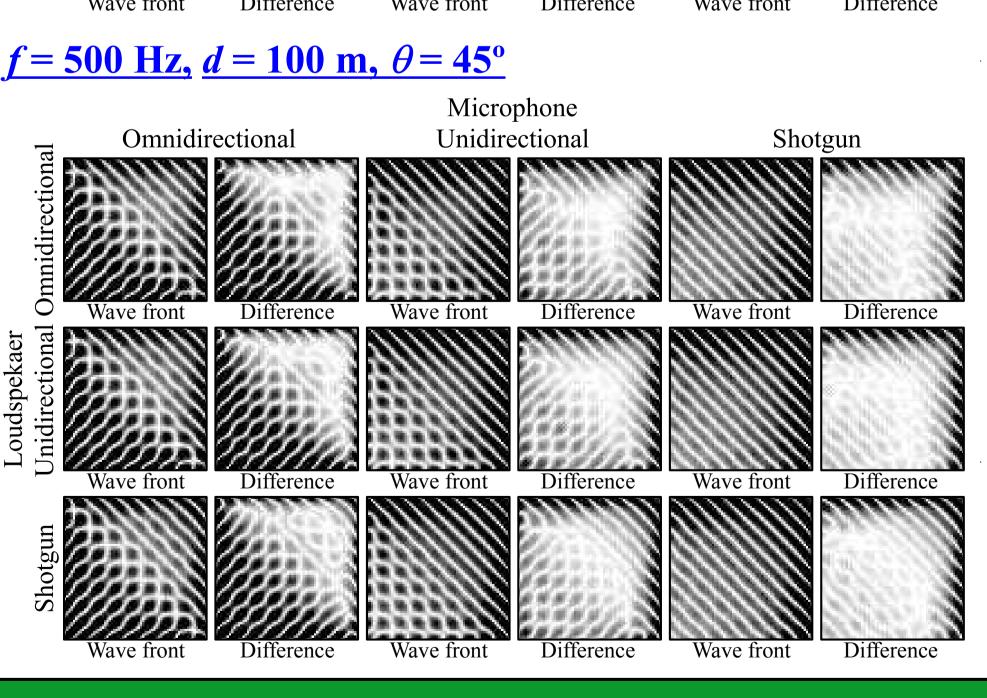


Difference



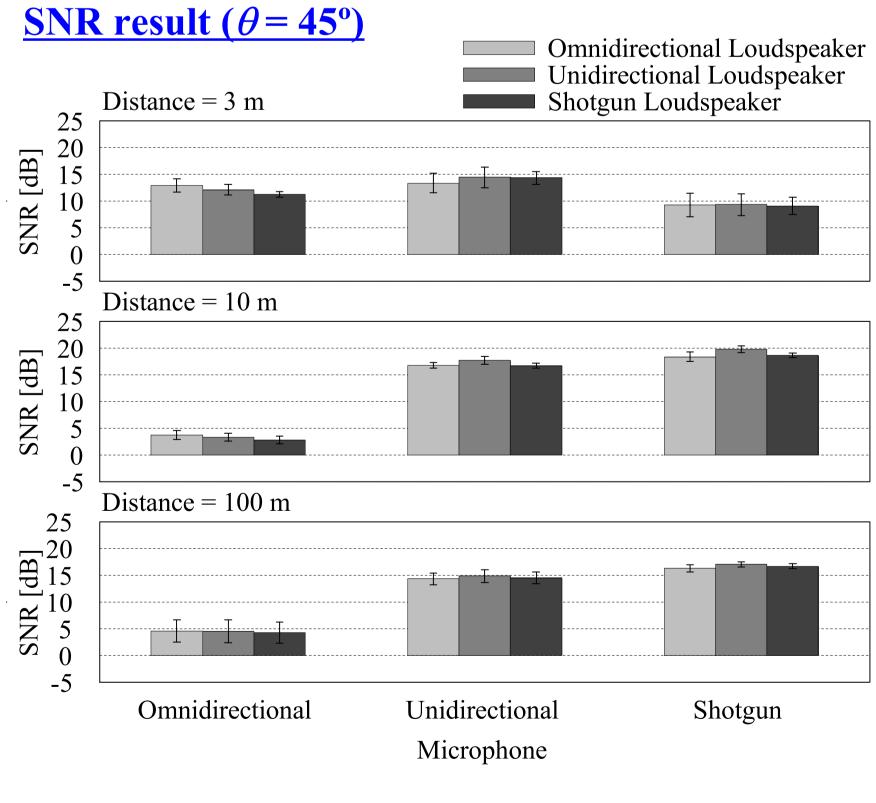
Microphone





Difference

Difference



4. CONCLUSION

- Computer simulation was performed in order to evaluate the effect of the directivity of microphones and loudspeakers on the accuracy of synthesized wave fronts in sound field reproduction based on wave field synthesis
- As the result of two cases (the area of a circle and a square), it was shown as follows:
 - There is almost no effect of the directivity of loudspeakers
 - Accurate wave fronts can be reproduced when a unidirectional and shotgun microphone are applied
- Future works
 - The effect of the directivity of microphones and loudspeakers in the three-dimensional space
 - The accuracy of synthesized wave fronts when the loudspeaker array is placed in a reverberant room